

| Client: | |
|----------|--|
| Order #: | |
| Project: | |
| Type: | |

PERFORMANCE DATA

CRI

82

CCT

3500K,4000K, 5000K

Projected Lifetime

>173,000 Hours (L70); >50,000 Hours (L90)

Dimming

Low Flicker, 0-10V standard

Operating Temperature

-4 to 113°F

UL Listed

Suitable for dry damp locations

Warranty

5 year Standard 10 year Optional

DESCRIPTION

The RBLP is a high performance LED panel that uses a unique back-lit-design to provide a longer lasting lighting solution which replaces traditional fluorescent lighting or low-en edge-lit panels found in offices, hospitals, schools and more. The RBLP features switchable CCT and switchable wattage allowing you to simply select the desired CCT and wattage on fixture mounted switches.

FEATURES

- Die formed steel housing provides a lightweight, strong body.Back-lit design requires no light guide plate
- Light weight design (40% lighter than edge-lit flat panel).
- Seamless aluminum frame, no crack, no gap, no light leak
- Switchable CCT allows users to select between 5000K, 4000K, and 3500K in the field by simply switching an easily accessible three position switch.
- Mercury free
- Power Factor: 0.9
- THD: 10
- · Voltage: 120-277VAC standard
- Fits standard 1" and 9/16" T-bar grid ceilings

• Weight: 2x4: 19.5lbs, 2x2: 10lbs, 1x4: 10.25lbs

• Easy installation and retrofit application

ORDERING INFORMATION

| RBLP | | | | | |
|------|---|---|---|---|---|
| | В | С | D | E | F |

| A | FIXTURE SERIES | | |
|---|---------------------------|-------------------------|--|
| | RBLP | Back Lit Panel | |
| В | SIZE | | |
| | 14 | 1' × 4' | |
| | 22 | 2' x 2' | |
| | 24 | 2' x 4' | |
| С | WATTAGES/LUMENS (1' x 4') | | |
| | 253040 | 25W/30W/40W (2900-4400) | |
| | WATTAGES/LUMENS (2' x2') | | |
| | 253040 | 25W/30W/40W (3000-4400) | |
| | WATTAGES/LUMENS (2' x 4') | | |
| | 304050 | 25W/30W/40W (3600-5550) | |

| D | ССТ | |
|---|-----------------------|----------------------------------|
| | 354050 | 3500K-4000K-5000K |
| E | VOLTAGE | |
| | U | 120-277V |
| F | WARRANTY ³ | |
| | BLANK | 5 Year Warranty |
| | 10 | 10 Year Warranty |
| | 10L | 10 Year Warranty including labor |



¹ Delivered Lumens (4000K)

² For more information on the Motion Sensor features and benefits see Page 3

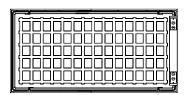
 $^{^{3}\,5}$ Year Warranty is Standard unless specified

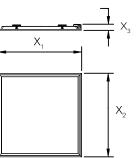


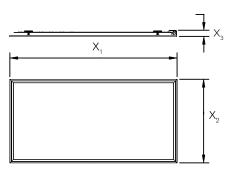
DIMENSIONS

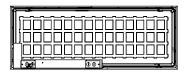
| | X, | X ₂ | X ₃ |
|-------|-----|----------------|----------------|
| 1'x4' | 48" | 12" | 1.5" |
| 2'x2' | 24" | 24" | 1.5" |
| 2'x4' | 48" | 24" | 1.5" |

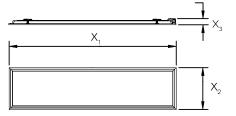












Ε